

Impact Report FISCAL YEAR 2022-2023



With your generosity, The Arc of Ventura County's services assisted 703 individuals in support of their goals toward a life of opportunity, choice, participation and contribution!

\$1.25 m

received from

The Arc Foundation and

your support of the Oxnard Thrift Store.

Thank you for achieving with us!

Foundation ^{of Ventura} County

	10.3%
78.5% REVEN	1.6%
\$12.3	SIM

EXPENSES

\$12.5M

9.8%

78.4%

Program Services Fees	\$9,673,632	78.5%
The Arc Foundation	\$1,276,855	10.4%
Service Contracts & Sales.	\$649,752	5.3%
Donations & Grants	\$396,597	3.2%
Other Income	\$241,752	2.0%
In-Kind Facility Use	\$53,896	0.4%
Government Grants	\$22,866	0.2%

Wages and Benefits	\$9,793,544	78.4%
Occupancy	\$1,229,341	9.8%
Transportation	\$462,578	3.7%
Technology	\$357,370	2.9%
Equipment & Supplies	\$291,579	2.3%
General Insurance	\$157,779	1.3%
Professional Services	\$112,237	0.9%
Other Expenses	\$81,827	0.7%



Programs	87.00%	
General & Administration		
(G&A)	12.13%	
Fundraising	0.47%	

Donations and Grants
received in support
of our mission –
Thank you!

\$419,463

3.7%

SERVICES PROVIDED




Empowered to access their community and achieve their personal goals.



Community Integration 400

Participated in a variety of meaningful activities, online classes and volunteer opportunities to continue their path to independence.





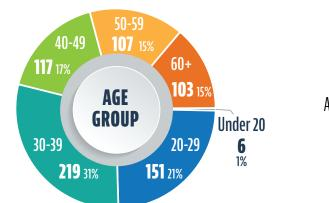
Employment Services

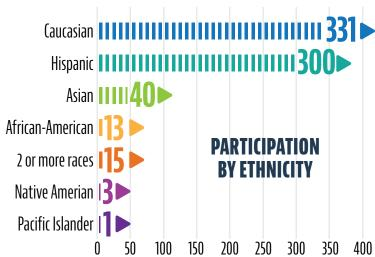
Developed job skills and

Independent Living 110 Enhanced life skills necessary to reside independently

to reside independently in their home.













Achieve with us.